




Risk Adjustment Slide Presentations

2011 Regional IT Technical Assistance





Purpose

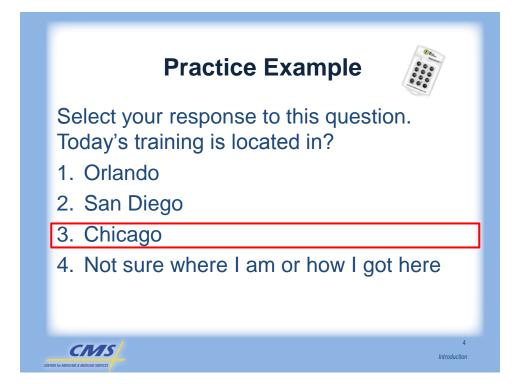
Reddix

Introduction

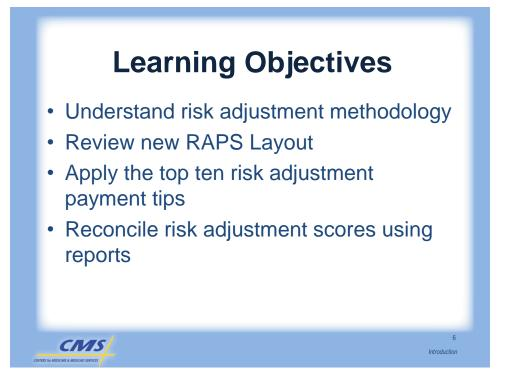
To provide participants with an understanding of changes to risk adjustment payment methodology, preparing your systems for changes to RAPS submissions, and reconciling your risk adjustment payment.

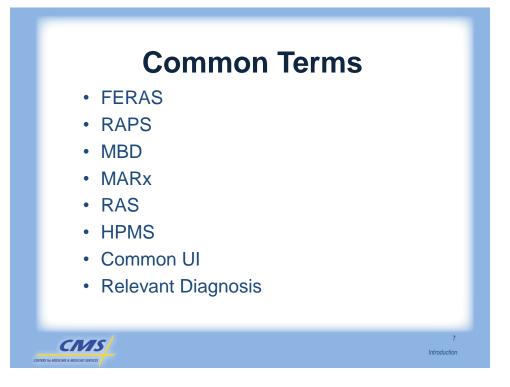






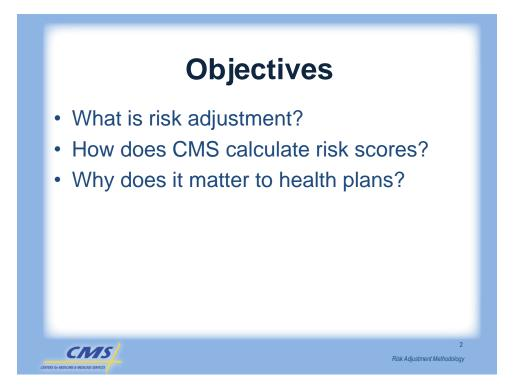




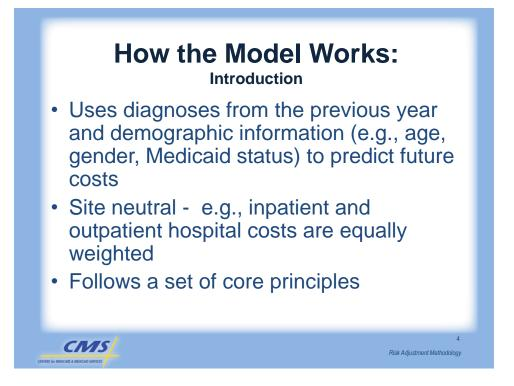


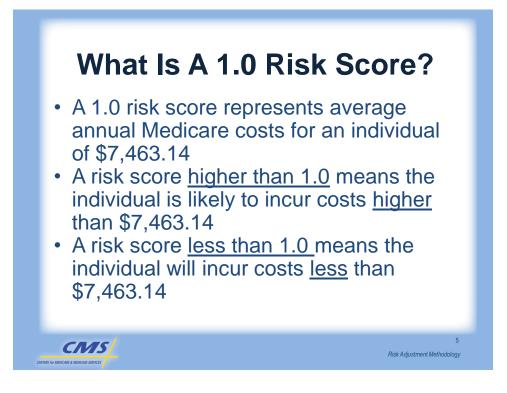




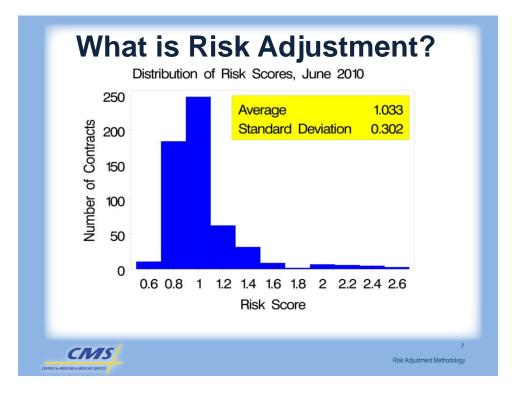


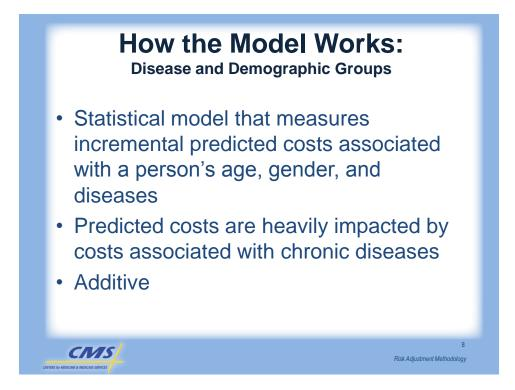


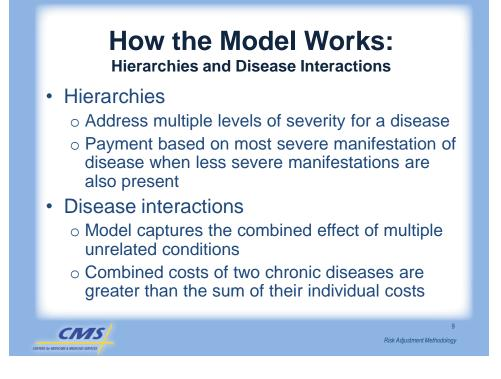


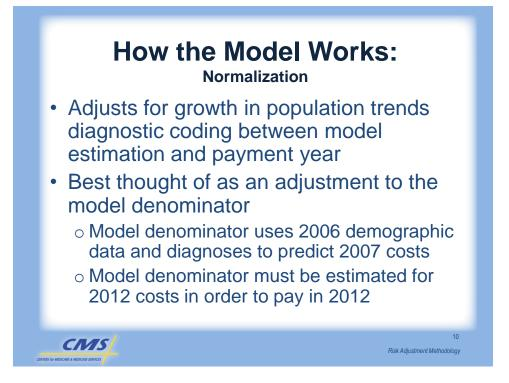


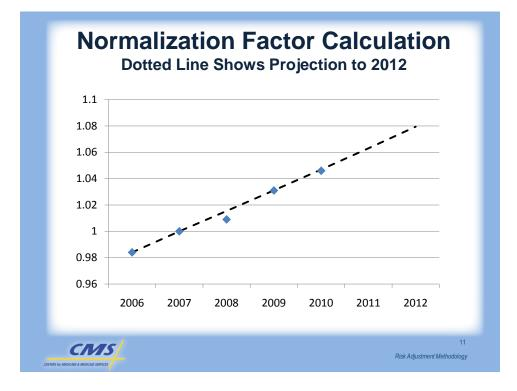


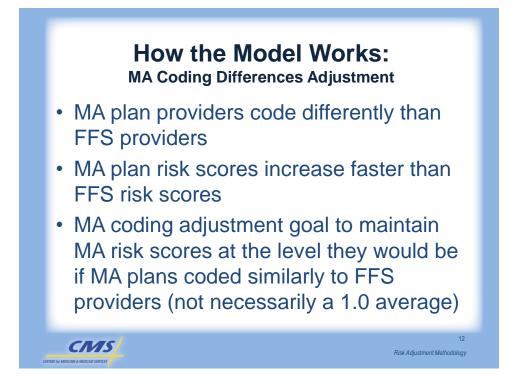












Part C Risk Adjuster Calculation: Example 1

Demographics:	Payment Increment	Relative Factor
Male, age 82, resides in community	\$4,455.49	0.597
Diagnoses:		
Diabetes w/o complications (HCC 19)	\$1,209.03	0.162
COPD (HCC 108)	\$2,977.79	0.399
Total Annual Pred. Spending	\$8,642.32	1.158
Adjustments		
Normalization factor (1.158/1.079)		1.073
Coding intensity (1.073*(1-0.0341)		1.036
Payment Risk Score		1.036
CMS		13 Risk Adjustment Methodology

Part C Risk Adjuster Calculation: Example 2, Application of Hierarchy

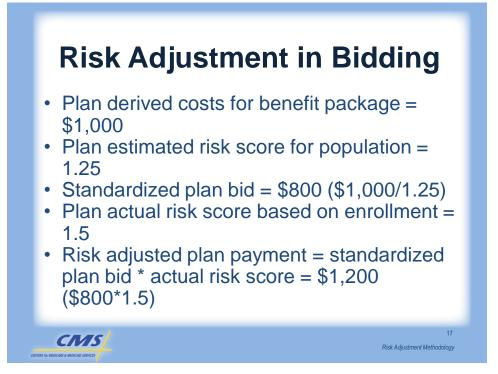
Demographics:	Payment Increment	Relative Factor
Male, age 82, resides in community	\$4,455.49	0.597
Medicaid	\$1,238.88	0.166
<u>Diagnoses:</u>		
Diabetes w/complications (HCC 17)	\$2,530.00	0.339
Diabetes w/o complications (HCC 19)		
COPD (HCC 108)	\$2,977.79	0.399
Total Annual Pred. Spending	\$9,963.28	1.501
<u>Adjustments</u>		
Normalization factor (1.501/1.079)		1.391
Coding intensity (1.391*(1-0.0341)		1.344
Payment Risk Score		1.344
		14
CMS		Risk Adjustment Methodology

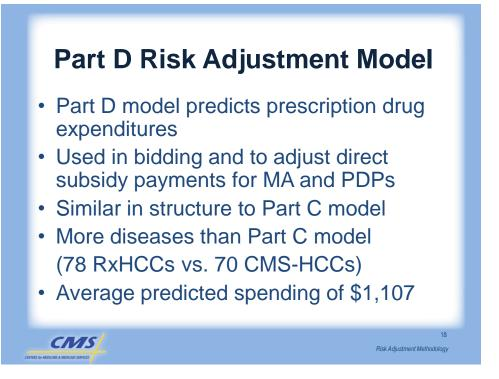
Part C Risk Adjuster Calculation: Example 3, Disease Interaction

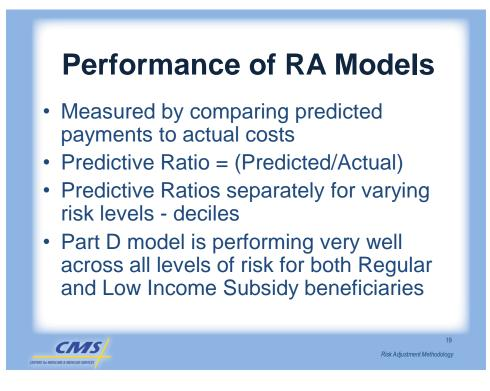
(CHF and Diabetes)

Demographics:	Payment Increment	Relative Factor	
Female, age 77, resides in community	\$3,410.65	0.457	
<u>Diagnoses:</u>			
Diabetes w/complications (HCC 17)	\$2,530.00	0.339	
CHF (HCC 80)	\$3,059.89	0.410	
Diabetes & CHF Interaction	\$1,149.82	0.154	
Total Annual Pred. Spending	\$10,150.36	1.360	
Adjustments			
Normalization factor (1.360/1.079)		1.260	
Coding intensity (1.260*(1-0.0341)		1.217	
Payment Risk Score		1.217	
CMS			15
CICAR & MERICAD SERVICES		Risk Adjustment Metho	dology









Performance of Part C Model vs. Demographic Model

Chronic Disease	Ratio of Predicted to Actual Costs			
	Part C Model (age, gender and diseases)	Demographic Model (e.g., age, gender only)		
Diabetes	1.000	0.700		
Heart Disease	1.000	0.503		
Lung Disease	1.000	0.559		
Cancer	1.000	0.617		

Source: RTI International, Evaluation of the CMS-HCC model, Table 3-4 http://www.cms.gov/MedicareAdvtgSpecRateStats/06_Risk_adjustment.asp



Risk Adjustment Methodology

Performance of RA Models 2012 Part C Model

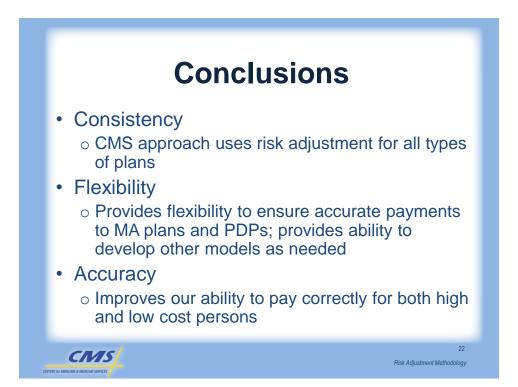
Sorted by Level of Predicted Spending	Ratio of Predicted to Actual Spending
Lowest 10%	0.892
Top 10%	0.999
Top 5%	0.983
Top 1%	0.941

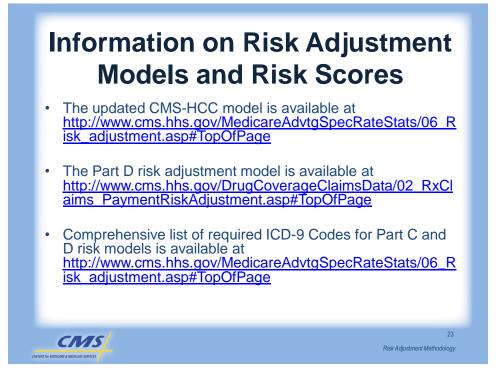
Source: RTI International, Evaluation of the CMS-HCC model, Table 3-2 http://www.cms.gov/MedicareAdvtgSpecRateStats/06_Risk_adjustment.asp

21

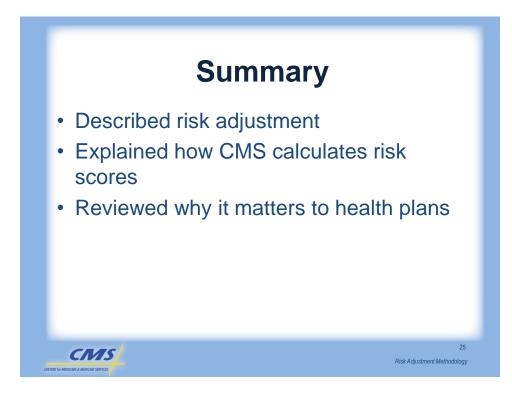
Risk Adjustment Methodology






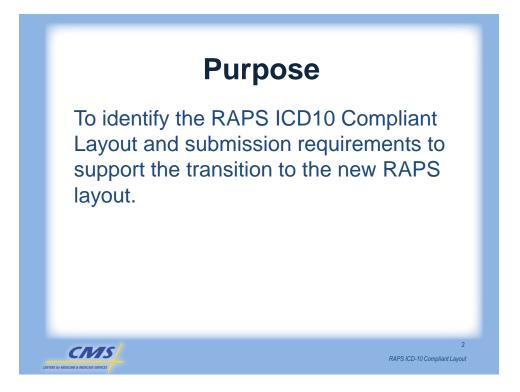


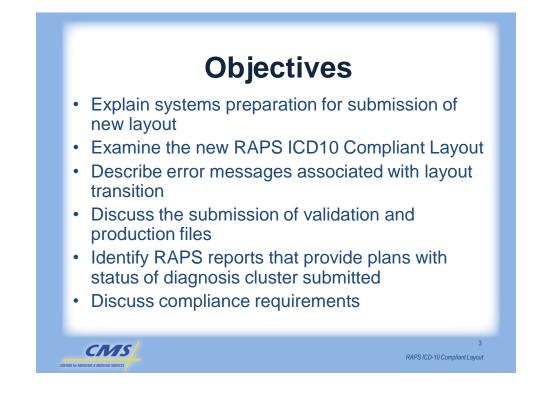














Steps in Preparing for Submitting Data

Step 1: Getting Started Step 2: Security and Access Step 3: Connectivity Setup Step 4: Connectivity Testing

 $https://www.cms.gov/MAPDHelpDesk/downloads/PCUG_v5_3_111710_Appendices_With_Cover_Final.pdf$

5

RAPS ICD-10 Compliant Layout

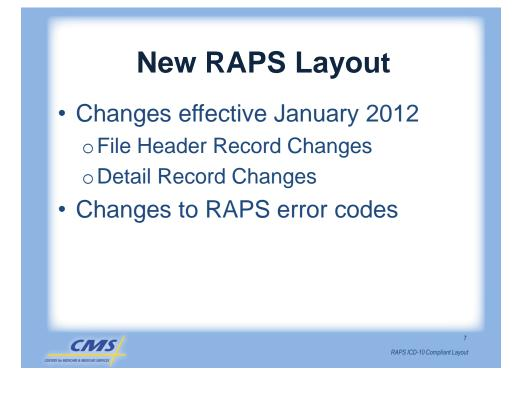
RAPS ICD-10 Compliant Layout

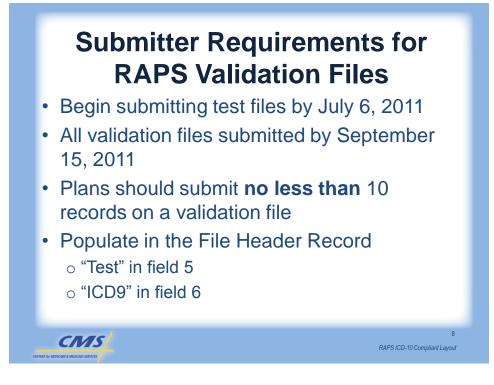
Final Rule 45 CFR Part 162

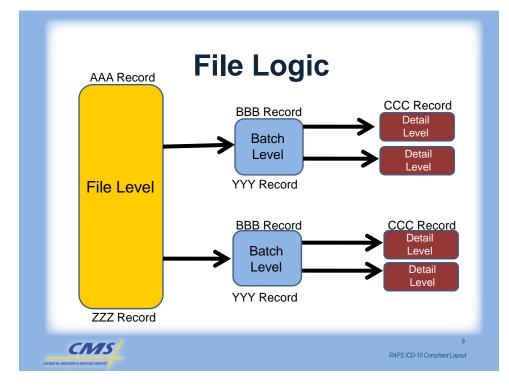
U.S. Department of Health and Human Services (HHS) released the final rule (45 CFR Part 162) mandating that all entities covered by the Health Insurance Portability and Accountability Act (HIPAA) must implement medical coding sets using the International Classification of Diseases, Tenth Revision (ICD10) on **October 1, 2013**

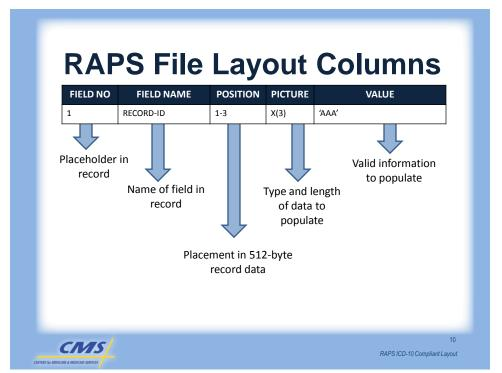


CMS









RAPS Record Layout - AAA

FIELD NO	FIELD NAME	POSITION	PICTURE	VALUE
1	RECORD-ID	1-3	X(3)	'AAA'
2	SUBMITTER-ID	4-9	X(6)	'Shnnnn'
3	FILE-ID	10-19	X(10)	
4	TRANSACTION - DATE	20-27	9(8)	'CCYYMMDD
5	PROD-TEST-IND	28-31	X(4)	'PROD' or 'TEST' or 'CERT'
6	FILE-DIAG-TYPE	32-36	X(5)	'ICD9' or 'ICD10'
7	FILLER	37-512	X(476)	SPACES

Prior to January 2012 filler position 32-512, no File Diag-Type field



RAPS ICD-10 Compliant Layout

11

12

RAPS ICD-10 Compliant Layout

RAPS Record Layout - BBB

Batch Header

CMS

FIELD NO	FIELD NAME	POSITION	PICTURE	VALUE
1	RECORD-ID	1-3	X(3)	'BBB'
2	SEQUENCE NUMBER	4-10	9(7)	Must begin with '0000001'
3	PLAN NUMBER	11-15	X(5)	'Hnnnn'
4	FILLER	16-512	X(497)	SPACES

RAPS Record Layout - CCC

Detail F	Record			
FIELD NO	FIELD NAME	POSITION	PICTUR E	VALUE
1	RECORD-ID	1-3	X(3)	'CCC'
2	SEQUENCE NUMBER	4-10	9(7)	Must begin with '0000001'
3	SEQUENCE NUMBER ERROR CODE	11-13	X(3)	SPACES
4	PATIENT CONTROL NUMBER	14-53	X(40)	Optional
5	HIC	54-78	X(25)	
6	HIC ERROR CODE	79-81	X(3)	SPACES
7	PATIENT DOB	82-89	X(8)	'CCYYMMDD'
8	DOB ERROR CODE	90-92	X(3)	SPACES
CMS	5/			RAPS ICD-10 Compliant La

RAPS ICD-10 Compliant Layout

RAPS ICD-10 Compliant Layout

RAPS Record Layout - CCC

Detail Reco	ord			
FIELD NO	FIELD NAME	POSITION	PICTURE	VALUE
9-18	DIAGNOSIS-CLUSTER (10 OCCURRENCES)	93 – 412		
9.0	PROVIDER-TYPE		X(2)	HOSPITAL IP PRINCIPAL = 01 HOSPITAL IP OTHER = 02 HOSPITAL OP = 10 PHYSICIAN = 20
9.1	FROM-DATE		9(8)	'CCYYMMDD'
9.2	THRU-DATE		9(8)	'CCYYMMDD'
9.3	DELETE-IND		X(1)	SPACE or 'D'
9.4	DIAGNOSIS-CODE		X(7)	ICD9 or ICD10
9.5	DIAG-CLSTR-ERROR-1		X(3)	SPACES
9.6	DIAG-CLSTR-ERROR-2		X(3)	SPACES
19	Corrected HICN	413 – 437	X(25)	SPACES
20	FILLER	438 - 512	X(75)	SPACES
				14
СМ.	5			14 RAPS ICD-10 Compliant Layout

Existing Versus New RAPS Layout CCC Detail Record

9.4 Directed of Cool X(3) IODS 9.5 DC-FILLER X(2) FILLER – PLACE HOLDER FOR ICD1 9.6 DIAG-CLUSTER-ERROR 1 X(3) SPACES 9.7 DIAG-CLUSTER-ERROR 2 X(3) SPACES FIELD NO FIELD NAME POSITION PICTURE VALUE 9.4 DIAGNOSIS-CODE X(7) ICD9 or ICD10 9.5 DIAG-CLUSTER-ERROR 1 X(3) SPACES 9.6 DIAG-CLUSTER-ERROR 2 X(3) SPACES	9.4	DIAGNOSIS-CODE	X(5)	ICD9		
9.6 DIAG-CLUSTER-ERROR 1 X(3) SPACES 9.7 DIAG-CLUSTER-ERROR 2 X(3) SPACES NEW FORMAT (effective 01/2012) FIELD NO FIELD NAME POSITION PICTURE VALUE 9.4 DIAG-CLUSTER-ERROR 1 X(7) ICD9 or ICD10 9.5 DIAG-CLUSTER-ERROR 1 X(3) SPACES	-		.,		e holde	
NEW FORMAT (effective 01/2012) FIELD NO FIELD NAME POSITION PICTURE VALUE 9.4 DIAGNOSIS-CODE X(7) ICD9 or ICD10 9.5 DIAG-CLUSTER-ERROR 1 X(3) SPACES		DIAG-CLUSTER-ERROR 1	.,	-		
FIELD NO FIELD NAME POSITION PICTURE VALUE 9.4 DIAGNOSIS-CODE X(7) ICD9 or ICD10 9.5 DIAG-CLUSTER-ERROR 1 X(3) SPACES	9.7	DIAG-CLUSTER-ERROR 2	 X(3)	SPACES		
9.5 DIAG-CLUSTER-ERROR 1 X(3) SPACES			DICTURE			
9.4 DIAGNOSIS-CODE X(7) ICD9 or ICD10 9.5 DIAG-CLUSTER-ERROR 1 X(3) SPACES						
	FIELD NO	FIELD NAME			VALUE	
9.6 DIAG-CLUSTER-ERROR 2 X(3) SPACES	FIELD NO 9.4	FIELD NAME DIAGNOSIS-CODE	X(7)	ICD9 or ICD10	VALUE	
	FIELD NO 9.4 9.5	FIELD NAME DIAGNOSIS-CODE DIAG-CLUSTER-ERROR 1	X(7) X(3)	ICD9 or ICD10 SPACES	VALUE	
	FIELD NO 9.4 9.5	FIELD NAME DIAGNOSIS-CODE DIAG-CLUSTER-ERROR 1	X(7) X(3)	ICD9 or ICD10 SPACES	VALUE	
	FIELD NO 9.4 9.5	FIELD NAME DIAGNOSIS-CODE DIAG-CLUSTER-ERROR 1	X(7) X(3)	ICD9 or ICD10 SPACES	VALUE	

RAPS Record Layout - YYY

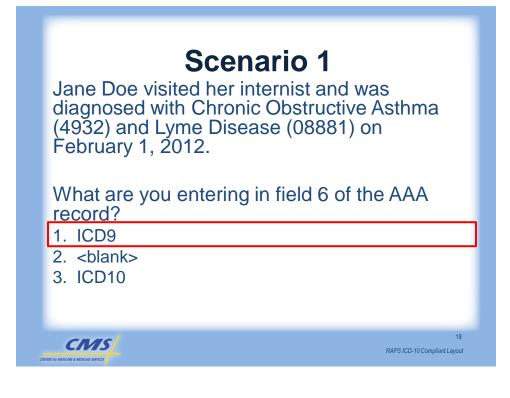
Batch T	railer			
FIELD NO	FIELD NAME	POSITION	PICTURE	VALUE
1	RECORD-ID	1-3	X(3)	'YYY'
2	SEQUENCE NUMBER	4-10	9(7)	Must begin with '0000001'
3	PLAN NUMBER	11-15	X(5)	'Hnnnn'
4	CCC RECORD TOTAL	16-22	9(7)	
5	FILLER	23-512	X(490)	SPACES

CMS/

16

RAPS Record Layout - ZZZ

FILE-ID 10-19 X(10) BBB RECORD 20-26 9(7) TOTAL	FIELD NO	FIELD NAME	POSITION	PICTURE	VALUE
FILE-ID10-19X(10)BBB RECORD20-269(7)TOTALTOTAL		RECORD-ID	1-3	X(3)	'ZZZ'
BBB RECORD 20-26 9(7) TOTAL		SUBMITTER-ID	4-9	X(6)	'Shnnnn'
TOTAL	3	FILE-ID	10-19	X(10)	
5 FILLER 27-512 X(486) SPACES	4		20-26	9(7)	
	5	FILLER	27-512	X(486)	SPACES



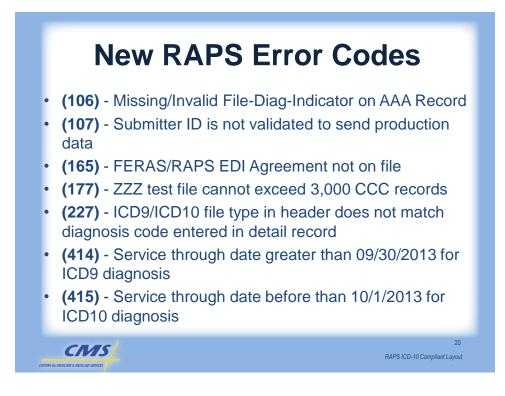
Scenario 1 (Continued)

How would you populate the diagnosis clusters?

Diagnosis Cluster 1		Diagnosis Cluster 2	
Provider Type	20	Provider Type	20
From Date	20120201	From Date	20120201
Thru Date	20120201	Thru Date	20120201
Delete Indicator	(1 space)	Delete Indicator	(1 space)
Dx Code	4932 (plus 3 spaces)	Dx Code	08881 (plus 2 spaces)
DxCluster Error-1	(3 spaces)	DxCluster Error-1	(3 spaces)
DxCluster Error-2	(3 spaces)	DxCluster Error-2	(3 spaces)
DxCluster Error-2	(3 spaces)	DxCluster Error-2	(3 spaces)

19



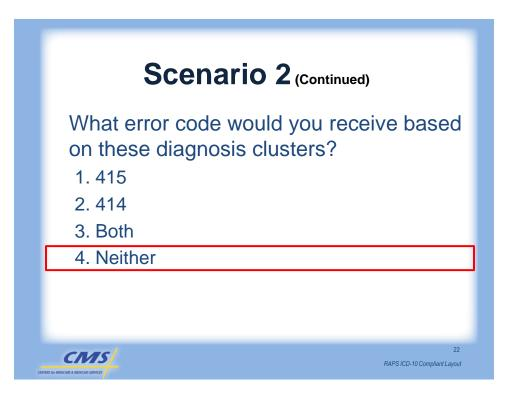


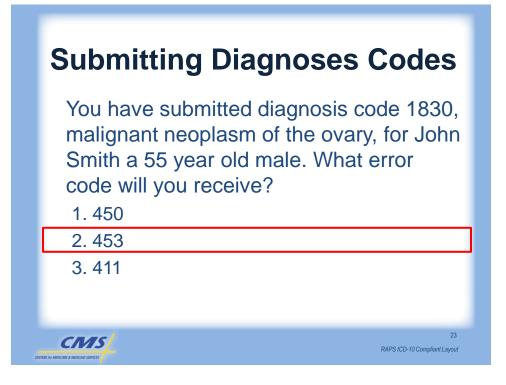
Scenario 2

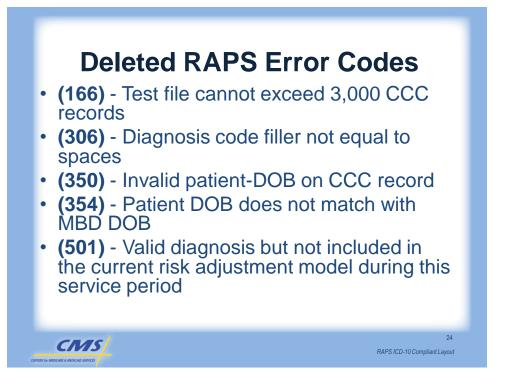
You submitted data for beneficiary Mary Jones, 199999999A. Mary visited 2 primary care physicians, on September 1, 2013. The diagnosis codes rendered on the data collected are ICD9 codes 5733 (Hepatitis unspecified) and 2910 (alcohol withdrawal delirium).

Diagnosis Cluster 1		Diagnosis Cluster 2	
Provider Type	20	Provider Type	20
From Date	20130901	From Date	20130901
Thru Date	20130901	Thru Date	20130901
Delete Indicator	(1 space)	Delete Indicator	(1 space)
Dx Code	5733 (plus 3 spaces)	Dx Code	2910 (plus 3 spaces)
DxCluster Error-1	(3 spaces)	DxCluster Error-1	(3 spaces)
DxCluster Error-2	(3 spaces)	DxCluster Error-2	(3 spaces)









Scenario 3

You submitted data for beneficiary John Smith, 123456789A. John visited primary physician one on 11/10/11, and on the same day visited another physician for a second opinion, which was Salmonella Arthritis, ICD9 code 00323.

Based on this information how would you populate the fields in the RAPS File?

25

26

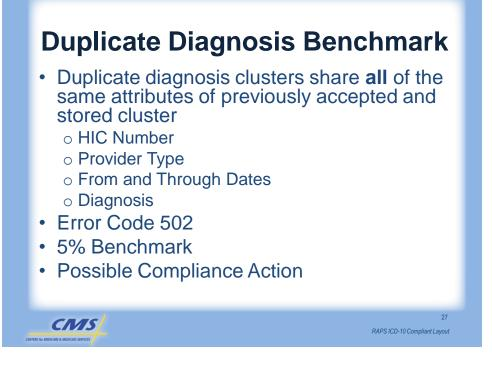
RAPS ICD-10 Compliant Layout

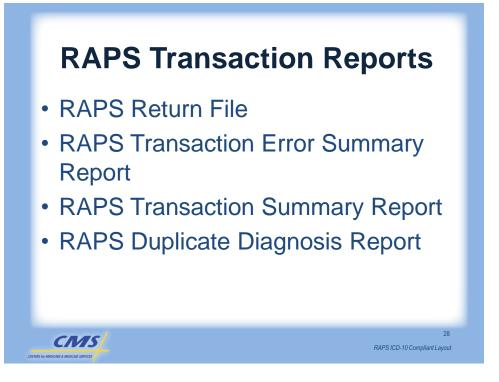
RAPS ICD-10 Compliant Layout



CMS

Scenario 3 (Continued)					
Diagnosis Cluster 1		Diagnosis Cluster 2			
Provider Type	20	Provider Type	20		
From Date	20111110	From Date	20111110		
Thru Date	20111110	Thru Date	20111110		
Delete Indicator	(1 space)	Delete Indicator	(1 space)		
Dx Code	00323(plus 2 spaces)	Dx Code	00323 <i>(</i> plus 2 spaces)		
DxCluster Error-1	(3 spaces)	DxCluster Error-1	(3 spaces)		
DxCluster Error-2	(3 spaces)	DxCluster Error-2	(3 spaces)		
	()				



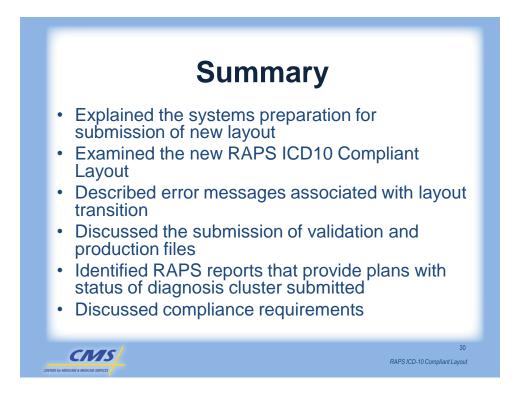


RAPS Transaction Reports

RAPS Reports RAPS Return File	 Contains the entire submitted transaction Identifies 300-, 400-, and 500-level errors Flat file layout Received the next business day after submission
RAPS Transaction Error Report RAPS	Communicates errors found in CCC records during processing Displays only 300-, 400-, and 500-level error codes Report layout Received the next business day after submission Summarizes the disposition of diagnosis clusters Report layout
Transaction Summary Report	Received the next business day after submission Identifies diagnosis clusters with 502-error message
RAPS Duplicate Diagnosis Cluster Report	Clusters accepted, but not stored Report layout Received the next business day after submission

CMS

29



Evaluation

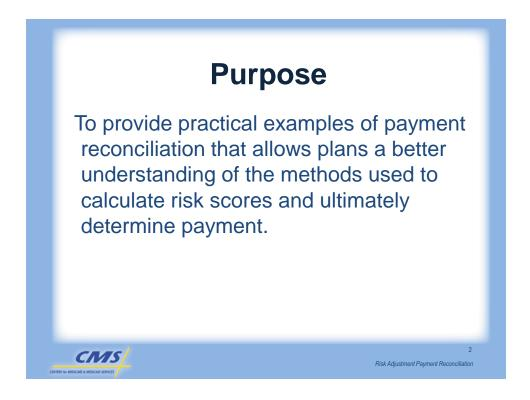


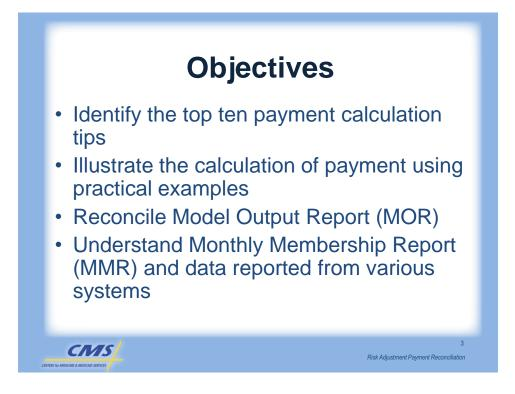
Please take a moment to complete the evaluation form for the RAPS ICD-10 Compliant Layout module.


Your Feedback is Important! Thank you!





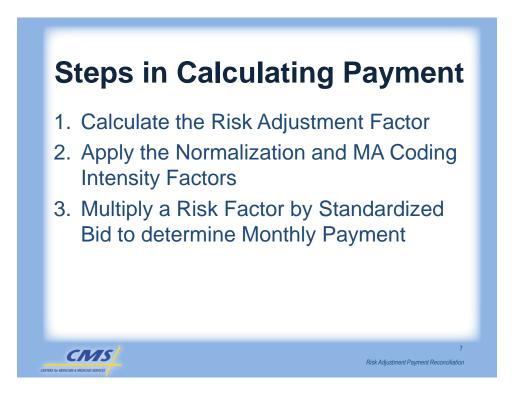


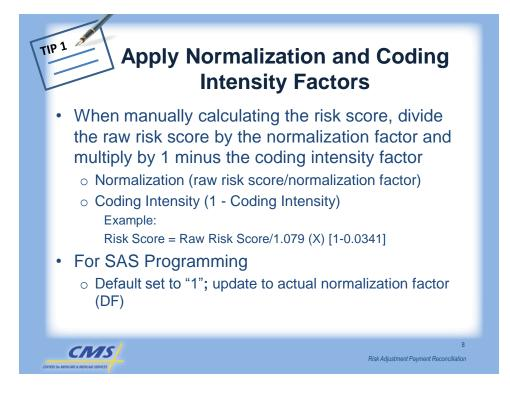


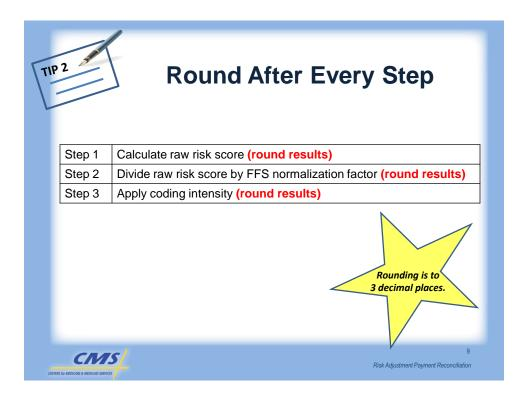




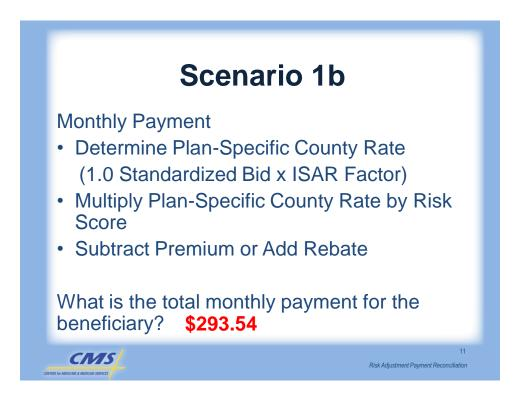


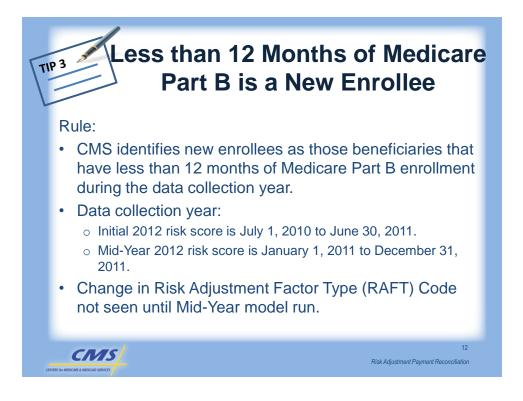


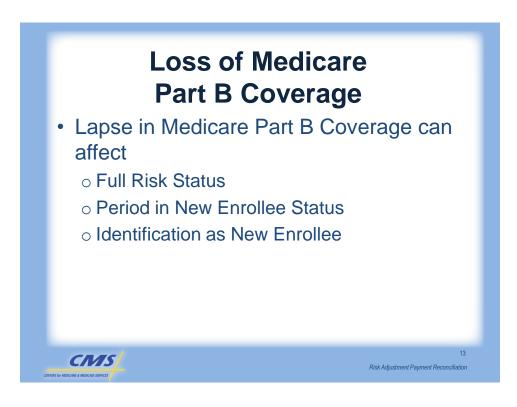




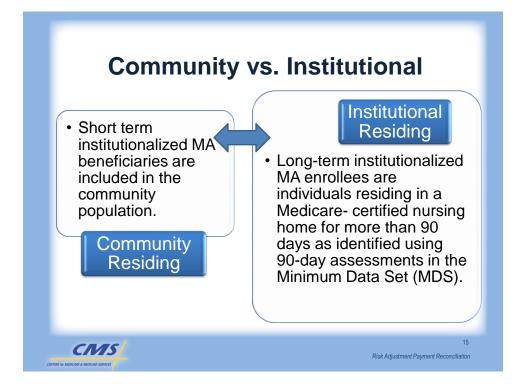


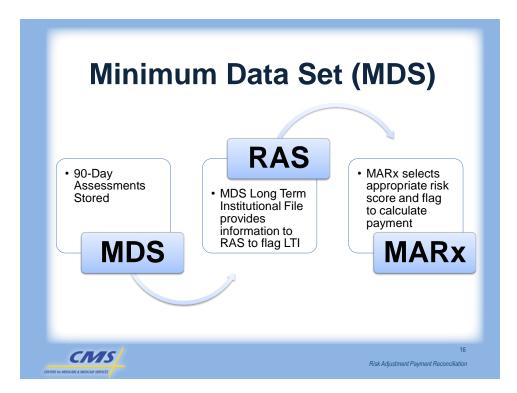


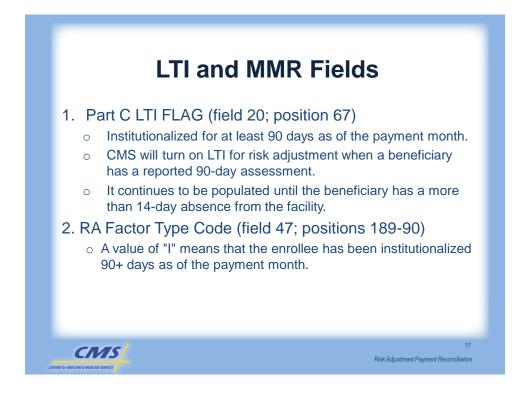


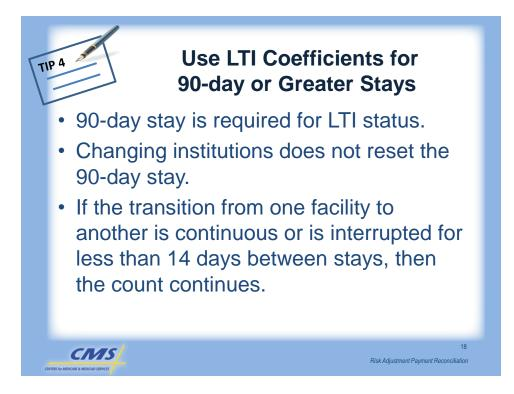


	Scenario 2
	If a beneficiary turned 65 in October 2010, enrolled in Part B, and resides in the community, what would the factor code be for:
	Initial 2011? Midyear 2011? Initial 2012? Midyear 2012?
	1. "E", "E", "E", "C"
	2. "E", "C", "C", "C" 3. "E", "E", "C", "C"
	3. E, E, C, C
Œ	14 Risk Adjustment Payment Reconciliation









Use LTI Coefficients for 90-day or Greater Stays (Continued)

Example:

CMS

A member is admitted to institution 1 on 2/2/10. On 8/3/10 the member is transferred to institution 2. The member then disenrolls from plan on 1/3/11. The member will remain LTI continuously through 1/3/11 if MDS assessments are completed every 90 days.

19

Risk Adjustment Payment Reconciliation

Hi	ierarchies	If, Then – If an HCC is in a	Example:
		hierarchy, then the less severe HCC(s) drop off	HCC54 Schizophrenia HCC55 Major Depressive, Bipolar, and Paranoid Disorders Result: HCC55 not included in the risk score calculation because in hierarchy with HCC54
Int	teractions	Disease and Disabled	Example: HCC15 Diabetes with Renal or Peripheral Circulatory Manifestation (DM) HCC80 Congestive Heart Failure (CHF) INT1 DM_CHF Result: Both individual HCCs and Interaction are included in the risk score calculation

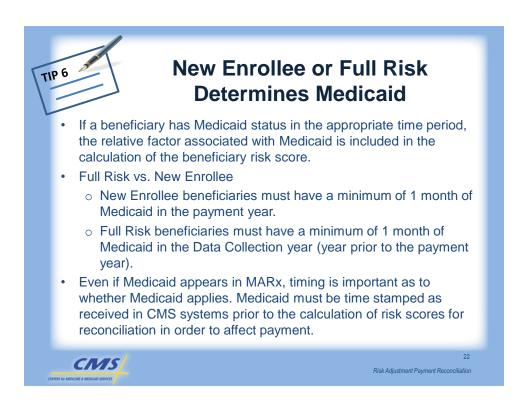
Applying Hierarchies and Interactions

- Always check the hierarchy list to determine if HCCs are in a hierarchy and if any HCCs drop out of the calculation.
- After checking the hierarchy list, check the disabled and disease interactions to see if any apply.

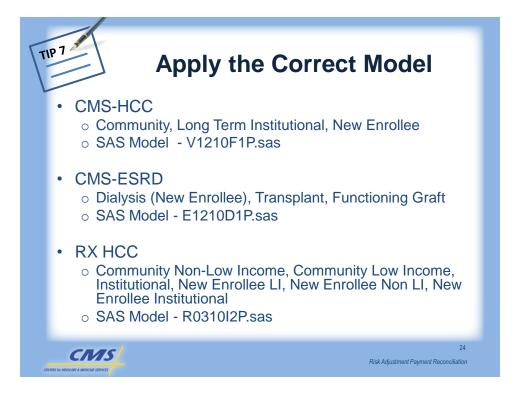
Risk Adjustment Payment Reconciliation

• If interactions apply, then the beneficiary receives the individual HCCs and the interaction since the model is additive.

CMS



<section-header><image><image><image><text><text><text><list-item><list-item><list-item><list-item><list-item><list-item><list-item><list-item><list-item><list-item><list-item><list-item><list-item><list-item><list-item><list-item>



Apply the Correct Model

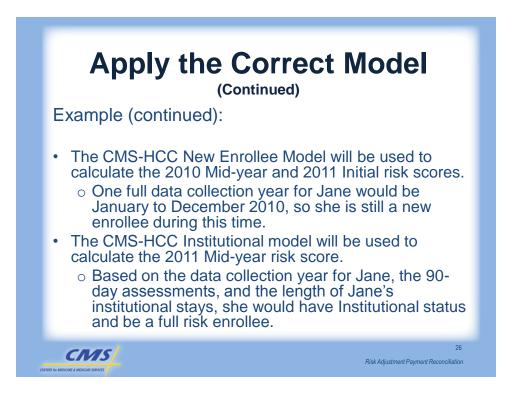
Example:

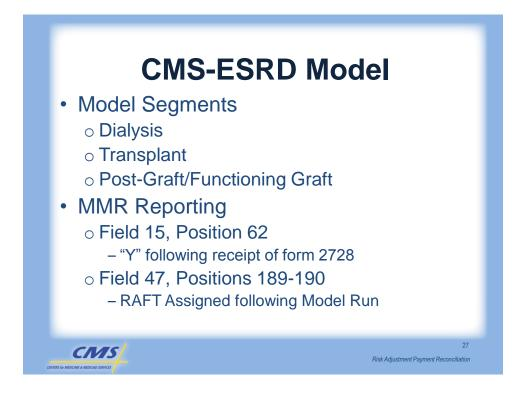
Jane Smith enrolled in Medicare Advantage plan Blue Moon on 12/15/09 when she turned 65. She is not disabled and does not have Medicaid. Jane was living at home until 3/10/10 when she went in to Green Garden Nursing Home. She was discharged on 5/20/10. She returned to Green Garden on 7/12/10 and was again discharged on 11/8/10. During this time, CMS received notification from MDS about her institutional status. She had to go back to Green Garden again on 11/15/10 and has remained there since. CMS has been receiving notification via MDS after each 90 day assessment.

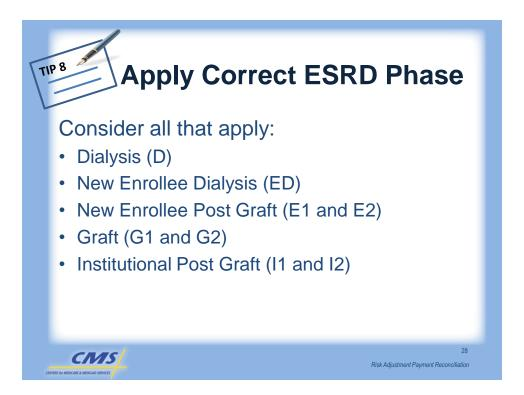
25

Risk Adjustment Payment Reconciliation

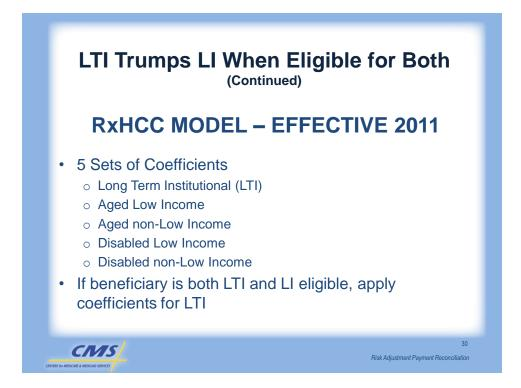


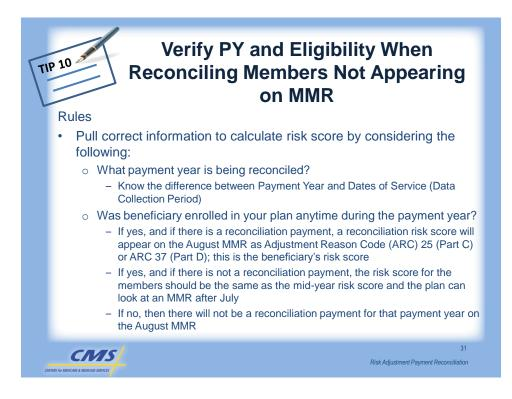


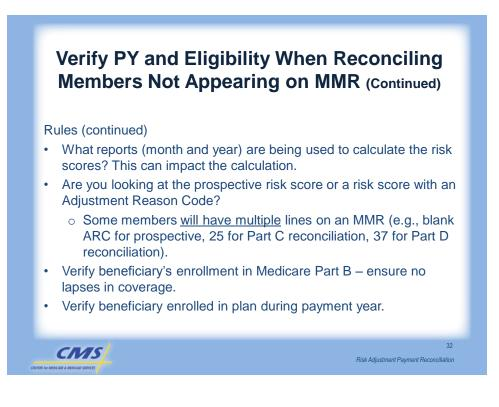




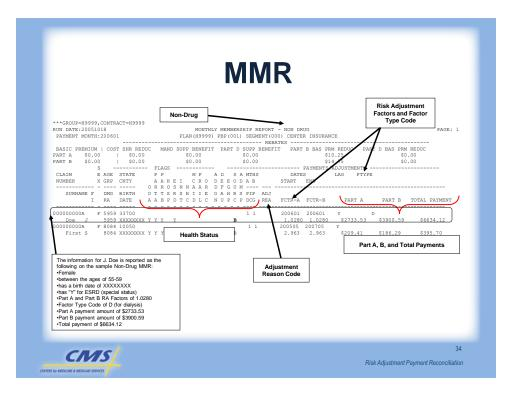
TI	p 9	LTI Trumps LI When Eligible for Both
		RxHCC MODEL (2006-2010)
	Multiplier	Description
	LTI	•Determined based on the payment year •90 days in institution •Factor 1.08 if beneficiary is 65 or older •Factor 1.21 if beneficiary is disabled and less than 65 years old
	LIS	•Determined during the payment year •Full subsidy (Factor 1.08) •Partial subsidy (Factor 1.05)
Œ	CTVS NTEES for MEDICARE & MEDICARD SERVICES	29 Risk Adjustment Payment Reconciliation



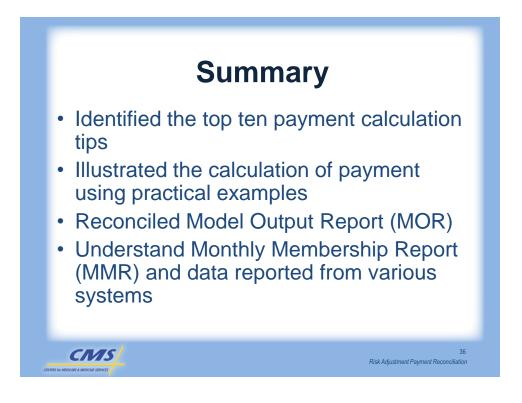




	Scenario 3								
	Payment Year = 2008								
HIC#	Last Name	First Initial	MMR Reported Risk Score	ARC 25 (Y/N)	Reconciliation or Prospective Risk Score	Enrollment in Plan	Would plan receive 2008 Final Reconciliation Payment? Why?		
123456789A	Doe	J	1.348	N ARC - blank	Prospective risk score	Disenrolled in 2/2007 and reenrolled in 1/2009	No Reenrolled in plan in 2009 which is why beneficiary appears on 8/2009 MMR for prospective payment Not in plan during 2008 payment year, therefore no reconciliation payment		
998877665A	Blue	G	not on MMR			Disenrolled in 2/2007 DOD 5/30/2008	No Not in plan during 2008 payment year, therefore no reconciliation payment		
001122334A	Green	В	1.182	Y Also ARC 37	Part C Reconciliation risk score Part D Reconciliation risk score	Disenrolled in 3/2007 and reenrolled in 1/2008	Yes Beneficiary reenrolled in plan in 2008, which means member was in plan in 2008 payment year Therefore, there is a reconciliation payment Not enrolled in 2009, so no prospective risk score of MMR		
987654321B	Smith	J	not on MMR			Disenrolled in 4/2007	No Not in plan during 2008 payment year, which is why no reconciliation payment		



IRST DATE OF I BIRTH SEX & AGE GROUP HARLES W XXXXXXX Male75-79	1****GROUP=H8888,CONTRACT=H8888,				MODEL	OUTPUT	REPORT	
I BIRTH SEX & AGE GROUP HARLES W XXXXXX Male75-79	IRUN DATE: 20031219 RISK ADJUSTMENT MODEL OUTPUT REPORT	11102.1	ONTH: 200401	PLAN: H8888	CHAME	PION INSI	IRANCE	
I BIRTH SEX & AGE GROUP HARLES W XXXXXX Male75-79	1RUN DATE: 20031219 RISK ADJUSTMENT MODEL OUTPUT REPORT PAGE: 1							
HARLES W XXXXXXX Male75-79	IRUN DATE: 20031219 RISK ADJUSTMENT MODEL OUTPUT REPORT PAGE: 1 PAYMENT MONTH: 200401 PLAN: H8888 CHAMPION INSURANCE	-	LAST		-			
	1RUN DATE: 20031219 RISK ADJUSTMENT MODEL OUTPUT REPORT PAGE: 1 PAYMENT MONTH: 200401 PLAN: H8888 CHAMPION INSURANCE RAPMORP1 0 LAST FIRST DATE OF	HIC NAMI	3	NAME	Ι	BIRTH	SEX & AGE GROUP	
ILLIAN L XXXXXXX Female75-79	1RUN DATE: 20031219 RISK ADJUSTMENT MODEL OUTPUT REPORT PAGE: 1 PAYMENT MONTH: 200401 PLAN: H8888 CHAMPION INSURANCE RAPMORP1 0 LAST FIRST DATE OF	123456789A	WOOD	CHA	RLES	W	XXXXXXX Male75-79	
	IRUN DATE: 20031219 RISK ADJUSTMENT MODEL OUTPUT REPORT PAGE: 1 PAYMENT MONTH: 200401 PLAN: H8888 CHAMPION INSURANCE RAPMORP1 0 LAST FIRST DATE OF HIC NAME NAME I BIRTH SEX & AGE GROUP	123456789B	TREE	LILL	IAN	L	XXXXXXX Female75-79	
A XXXXXXX Male 60-64	IRUN DATE: 20031219 RISK ADJUSTMENT MODEL OUTPUT REPORT PAGE: 1 PAYMENT MONTH: 200401 PLAN: H8888 CHAMPION INSURANCE RAPMORP1 0 LAST FIRST DATE OF HIC NAME NAME I BIRTH SEX & AGE GROUP	111223333A	GRASS	ALBERT	А	XXXX	XXXX Male 60-64	\mathcal{A}
	IRUN DATE: 20031219 RISK ADJUSTMENT MODEL OUTPUT REPORT PAGE: 1 PAYMENT MONTH: 200401 PLAN: H8888 CHAMPION INSURANCE RAPMORP1 0 LAST FIRST DATE OF HIC NAME NAME I BIRTH SEX & AGE GROUP 123456789A WOOD CHARLES W XXXXXX Male75-79 123456789B TREE LILLIAN L XXXXXX Female75-79	HCC DISEASE	GROUPS:					
	IRUN DATE: 20031219 RISK ADJUSTMENT MODEL OUTPUT REPORT PAGE: 1 PAYMENT MONTH: 200401 PLAN: H8888 CHAMPION INSURANCE RAPMORP1 0 LAST FIRST DATE OF HIC NAME NAME I BIRTH SEX & AGE GROUP 123456789A WOOD CHARLES W XXXXXX Male75-79 123456789B TREE LILLIAN L XXXXXX Female75-79							
	IRUN DATE: 20031219 RISK ADJUSTMENT MODEL OUTPUT REPORT PAGE: 1 PAYMENT MONTH: 200401 PLAN: H8888 CHAMPION INSURANCE RAPMORP1 0 LAST FIRST DATE OF HIC NAME NAME I BIRTH SEX & AGE GROUP 123456789A WOOD CHARLES W XXXXXX Male75-79 123456789B TREE LILLIAN L XXXXXX Female75-79 111223333A GRASS ALBERT A XXXXXXX Male 60-64 HCC DISEASE GROUPS: HCC019 Diabetes without Complication	•						
	IRUN DATE: 2003/219 RISK ADJUSTMENT MODEL OUTPUT REPORT PAGE: 1 PAYMENT MONTH: 200401 PLAN: H8888 CHAMPION INSURANCE RAPMORPI 0 LAST FIRST DATE OF HIC NAME NAME I BIRTH SEX & AGE GROUP 123456789A WOOD CHARLES W XXXXXX Male75-79 123456789B TREE LILLIAN L XXXXXXX Female75-79 111223333A GRASS ALBERT A XXXXXXX Male 60-64 HCC DISEASE GROUPS:							
A XXXXXXX Male 60-64	I DATE: 20031219 RISK ADJUSTMENT MODEL OUTPUT REPORT :: 1 MENT MONTH: 200401 PLAN: H8888 CHAMPION INSURANCE MORP1 LAST FIRST DATE OF NAME I BIRTH SEX & AGE GROUP	3333A DISEASE 19 Diabe	GRASS GROUPS: tes without Compl	ALBERT				-
	IRUN DATE: 2003/219 RISK ADJUSTMENT MODEL OUTPUT REPORT PAGE: 1 PAYMENT MONTH: 200401 PLAN: H8888 CHAMPION INSURANCE RAPMORP1 0 LAST FIRST DATE OF HIC NAME NAME I BIRTH SEX & AGE GROUP 123456789A WOOD CHARLES W XXXXXX Male75-79 123456789B TREE LILLIAN L XXXXXXX Female75-79			ication				
	IRUN DATE: 2003/219 RISK ADJUSTMENT MODEL OUTPUT REPORT PAGE: 1 PAYMENT MONTH: 200401 PLAN: H8888 CHAMPION INSURANCE RAPMORP1 0 LAST FIRST DATE OF HIC NAME NAME I BIRTH SEX & AGE GROUP 123456789A WOOD CHARLES W XXXXXX Male75-79 123456789B TREE LILLIAN L XXXXXX Male75-79 111223333A GRASS ALBERT A XXXXXXX Male 60-64 HCC DISEASE GROUPS:							
	IRUN DATE: 20031219 RISK ADJUSTMENT MODEL OUTPUT REPORT PAGE: 1 PAYMENT MONTH: 200401 PLAN: H8888 CHAMPION INSURANCE RAPMORP1 0 LAST FIRST DATE OF HIC NAME NAME I BIRTH SEX & AGE GROUP 123456789A WOOD CHARLES W XXXXXX Male75-79 123456789B TREE LILLIAN L XXXXXX Female75-79 111223333A GRASS ALBERT A XXXXXXX Male 60-64 HCC DISEASE GROUPS:	HCC080 Conge	stive Heart Failure	e				
	RUN DATE: 20031219 RISK ADJUSTMENT MODEL OUTPUT REPORT AGE: 1 AYMENT MONTH: 200401 PLAN: H8888 CHAMPION INSURANCE APMORP1 LAST FIRST DATE OF HIC NAME NAME I BIRTH SEX & AGE GROUP 23456789A WOOD CHARLES W XXXXXX Male75-79 23456789B TREE LILLIAN L XXXXXXX Female75-79							
	RUN DATE: 20031219 RISK ADJUSTMENT MODEL OUTPUT REPORT PAGE: 1 PAYMENT MONTH: 200401 PLAN: H8888 CHAMPION INSURANCE RAPMORP1 D LAST FIRST DATE OF HIC NAME NAME I BIRTH SEX & AGE GROUP 23456789A WOOD CHARLES W XXXXXX Male75-79 23456789B TREE LILLIAN L XXXXXX Female75-79 11223333A GRASS ALBERT A XXXXXXX Male 60-64 HCC DISEASE GROUPS:							
	RUN DATE: 20031219 RISK ADJUSTMENT MODEL OUTPUT REPORT PAGE: 1 PAYMENT MONTH: 200401 PLAN: H8888 CHAMPION INSURANCE PAPMORP1 LAST FIRST DATE OF HIC NAME NAME I BIRTH SEX & AGE GROUP 23456789A WOOD CHARLES W XXXXXX Male75-79 23456789B TREE LILLIAN L XXXXXX Female75-79 11223333A GRASS ALBERT A XXXXXXX Male 60-64 HCC DISEASE GROUPS:	ICC080 Conge	stive Heart Failure	e				
	RUN DATE: 20031219 RISK ADJUSTMENT MODEL OUTPUT REPORT AGE: 1 AYMENT MONTH: 200401 PLAN: H8888 CHAMPION INSURANCE APMORP1 LAST FIRST DATE OF IIC NAME NAME I BIRTH SEX & AGE GROUP 23456789A WOOD CHARLES W XXXXXX Male75-79 23456789B TREE LILLIAN L XXXXXXX Female75-79 L1223333A GRASS ALBERT A XXXXXXX Male 60-64 CC DISEASE GROUPS:							
	RUN DATE: 20031219 RISK ADJUSTMENT MODEL OUTPUT REPORT AGE: 1 AYMENT MONTH: 200401 PLAN: H8888 CHAMPION INSURANCE APMORP1 LAST FIRST DATE OF IIC NAME NAME I BIRTH SEX & AGE GROUP 23456789A WOOD CHARLES W XXXXXX Male75-79 23456789B TREE LILLIAN L XXXXXXX Female75-79 11223333A GRASS ALBERT A XXXXXXX Male 60-64 CC DISEASE GROUPS:							
	UN DATE: 20031219 RISK ADJUSTMENT MODEL OUTPUT REPORT GE: 1 LAST FIRST DATE OF IC NAME NAME I BIRTH SEX & AGE GROUP 3456789A WOOD CHARLES W XXXXXX Male75-79 3456789B TREE LILLIAN L XXXXXXX Female75-79 1223333A GRASS ALBERT A XXXXXXX Male 60-64			ination				
	RUN DATE: 20031219 RISK ADJUSTMENT MODEL OUTPUT REPORT AGE: 1 AYMENT MONTH: 200401 PLAN: H8888 CHAMPION INSURANCE APMORP1 LAST FIRST DATE OF IIC NAME NAME I BIRTH SEX & AGE GROUP 23456789A WOOD CHARLES W XXXXXX Male75-79 23456789B TREE LILLIAN L XXXXXX Female75-79	CC DISEASE	GROUPS:					
A XXXXXXXX Maie 60-64	RUN DATE: 20031219 RISK ADJUSTMENT MODEL OUTPUT REPORT AGE: 1 AYMENT MONTH: 200401 PLAN: H8888 CHAMPION INSURANCE APMORP1 LAST FIRST DATE OF HIC NAME NAME I BIRTH SEX & AGE GROUP 23456789A WOOD CHARLES W XXXXXX Male75-79 23456789B TREE LILLIAN L XXXXXX Female75-79			ALBERT	A	XXXX.	XXXX Male 60-64	
A XXXXXXX Male 60-64	RUN DATE: 20031219 RISK ADJUSTMENT MODEL OUTPUT REPORT PAGE: 1 PAYMENT MONTH: 200401 PLAN: H8888 CHAMPION INSURANCE RAPMORP1) LAST FIRST DATE OF HIC NAME I BIRTH SEX & AGE GROUP 23456789A WOOD CHARLES W XXXXXX Male75-79			ALBERT	А	XXXX	XXXX Male 60-64	
A XXXXXXX Male 60-64	RUN DATE: 20031219 RISK ADJUSTMENT MODEL OUTPUT REPORT PAGE: 1 PAYMENT MONTH: 200401 PLAN: H8888 CHAMPION INSURANCE RAPMORP1) LAST FIRST DATE OF HIC NAME I BIRTH SEX & AGE GROUP 23456789A WOOD CHARLES W XXXXXX Male75-79	11223333A	GRASS	ALBERT	А	XXXX	XXXX Male 60-64	
A XXXXXXX Male 60-64	RUN DATE: 20031219 RISK ADJUSTMENT MODEL OUTPUT REPORT PAGE: 1 PAYMENT MONTH: 200401 PLAN: H8888 CHAMPION INSURANCE RAPMORP1) LAST FIRST DATE OF HIC NAME I BIRTH SEX & AGE GROUP 23456789A WOOD CHARLES W XXXXXX Male75-79	11223333A	GRASS	ALBERT	А	XXXX	XXXX Male 60-64	\sum
A XXXXXXX Male 60-64	RUN DATE: 20031219 RISK ADJUSTMENT MODEL OUTPUT REPORT AGE: 1 AYMENT MONTH: 200401 PLAN: H8888 CHAMPION INSURANCE APMORP1 LAST FIRST DATE OF HIC NAME NAME I BIRTH SEX & AGE GROUP 23456789A WOOD CHARLES W XXXXXX Male75-79	11223333A	GRASS	ALBERT	А	XXXX	XXXX Male 60-64	\mathcal{I}
A XXXXXXXX Male 60-64	RUN DATE: 20031219 RISK ADJUSTMENT MODEL OUTPUT REPORT PAGE: 1 PAYMENT MONTH: 200401 PLAN: H8888 CHAMPION INSURANCE RAPMORP1 LAST FIRST DATE OF HIC NAME I BIRTH SEX & AGE GROUP 23456789A WOOD CHARLES W XXXXXX Male75-79	11223333A	GRASS	ALBERT	А	XXXX	XXXX Male 60-64	\sum
	RUN DATE: 20031219 RISK ADJUSTMENT MODEL OUTPUT REPORT PAGE: 1 PAYMENT MONTH: 200401 PLAN: H8888 CHAMPION INSURANCE RAPMORP1) LAST FIRST DATE OF HIC NAME I BIRTH SEX & AGE GROUP 23456789A WOOD CHARLES W XXXXXX Male75-79	110000000	CD 4 00	ALDEDT				
	RUN DATE: 20031219 RISK ADJUSTMENT MODEL OUTPUT REPORT PAGE: 1 PAYMENT MONTH: 200401 PLAN: H8888 CHAMPION INSURANCE RAPMORP1 LAST FIRST DATE OF HIC NAME I BIRTH SEX & AGE GROUP 23456789A WOOD CHARLES W XXXXXX Male75-79							\leq
	RUN DATE: 20031219 RISK ADJUSTMENT MODEL OUTPUT REPORT PAGE: 1 PAYMENT MONTH: 200401 PLAN: H8888 CHAMPION INSURANCE RAPMORP1 0 LAST FIRST DATE OF HIC NAME I BIRTH SEX & AGE GROUP	23456789B	TREE	LILL	IAN	L	XXXXXXX Female75-79	
LLIAN L XXXXXX Female75-79	RUN DATE: 20031219 RISK ADJUSTMENT MODEL OUTPUT REPORT AGE: 1 AYMENT MONTH: 200401 PLAN: H8888 CHAMPION INSURANCE APMORP1 LAST FIRST DATE OF							
	RUN DATE: 20031219 RISK ADJUSTMENT MODEL OUTPUT REPORT AGE: 1 AYMENT MONTH: 200401 PLAN: H8888 CHAMPION INSURANCE APMORP1 LAST FIRST DATE OF							\neg
	IRUN DATE: 20031219 RISK ADJUSTMENT MODEL OUTPUT REPORT PAGE: 1 PAYMENT MONTH: 200401 PLAN: H8888 CHAMPION INSURANCE RAPMORP1	HIC NAMI	3	NAME	Ι	BIRTH	SEX & AGE GROUP	
HARLES W XXXXXXX Male75-79	IRUN DATE: 20031219 RISK ADJUSTMENT MODEL OUTPUT REPORT PAGE: 1 PAYMENT MONTH: 200401 PLAN: H8888 CHAMPION INSURANCE		LAST	FIRS	Т	DATE	OF	
I BIRTH SEX & AGE GROUP HARLES W XXXXXX Male75-79	IRUN DATE: 20031219 RISK ADJUSTMENT MODEL OUTPUT REPORT PAGE: 1		200401	1 LAN. 110000	, CHAM	1010111050	KAWEL	
I BIRTH SEX & AGE GROUP HARLES W XXXXXX Male75-79	1RUN DATE: 20031219 RISK ADJUSTMENT MODEL OUTPUT REPORT	PAYMENT M	ONTH: 200401	PLAN: H8888	3 CHAMF	PION INSU	JRANCE	
IRST DATE OF I BIRTH SEX & AGE GROUP HARLES W XXXXXX Male75-79				Drebrindin	MODEL	001101		
888 CHAMPION INSURANCE IRST DATE OF I BIRTH SEX & AGE GROUP HARLES W XXXXXX Male75-79		IRUN DATE:	20031219 RISK A	ADJUSTMENT	MODEL	OUTPUT	REPORT	



Evaluation



CMS

Please take a moment to complete the evaluation form for the Risk Adjustment Payment Reconciliation module.

37

Risk Adjustment Payment Reconciliation

Your Feedback is Important! Thank you!



19